

Scientific Computing & Modelling

ADF COSMO-RS Manual

ADF Program System Release 2013

Scientific Computing & Modelling NV Vrije Universiteit, Theoretical Chemistry De Boelelaan 1083; 1081 HV Amsterdam; The Netherlands WWW: www.scm.com E-mail: support@scm.com

Copyright @ 1993-2013: SCM / Vrije Universiteit, Theoretical Chemistry, Amsterdam, The Netherlands All rights reserved

Table of Contents

| ADF COSMO-RS Manual | |
|---|------|
| Table of Contents | 2 |
| Introduction | 3 |
| COSMO-RS 2013 | 3 |
| COSMO-RS GUI | 4 |
| COSMO-RS | 5 |
| Theory | 5 |
| COSMO-RS | |
| COSMO-RS combinatorial term | |
| Fast approximation for COSMO-RS calculations | |
| COSMO-SAC | |
| Temperature dependent hydrogen bond interaction | |
| Calculation of properties | |
| COSMO result files | |
| ADF COSMO calculation | |
| ADF COSMO settings | |
| Abr cosino settings | |
| | |
| Cavity construction | |
| MOPAC COSMO calculation | |
| The COSMO-RS program. | |
| Running the COSMO-RS program | |
| COSMO-RS and COSMO-SAC parameters. | |
| COSMO-RS general parameters | |
| COSMO-RS element specific parameters | |
| ADF COSMO-SAC parameters | |
| Technical and accuracy parameters | |
| Compounds | |
| Temperature | |
| Pressure | |
| Molar fractions and mass fraction | |
| Properties | |
| Vapor pressure | . 25 |
| Boiling point | . 25 |
| Solvent flash point | . 26 |
| Partition coefficients (LogP) | |
| Activity coefficients solvent and solute | . 27 |
| Solubility | . 28 |
| Binary mixture (VLE/LLE) | . 28 |
| Ternary mixture (VLE/LLE) | . 29 |
| Solvents s1 - s2 Composition Line | . 30 |
| Analysis | 30 |
| Sigma profile | |
| Sigma potential | |
| COSMO-RS command line utilities | |
| References | |
| Keywords | |
| Index | |
| | |

Introduction

The COSMO-RS (COnductor like Screening MOdel for Realistic Solvents) was developed by Klamt and coworkers [1-3]. There are different implementations of COSMO-RS or derivatives, and different parametrizations. The implementation of COSMO-RS in ADF is described in Ref. [4]. The method used in ADF is the one developed by Klamt et al., which is described in detail in Ref. [2], and our COSMO-RS capabilities are summarized on the product page.

In ADF it is possible to use a thermodynamically consistent combinatorial contribution to the chemical potential as is used in Ref. [3], and a temperature dependent hydrogen bond interaction, also described in Ref. [3]. The parameters in the paper [2] were reparametrized for ADF, see Ref. [4] for details. The COSMO-SAC method, which is a variant of the COSMO-RS method, is described in Refs. [6,7]. This COSMO-SAC method for the calculation of activity coefficients is implemented in ADF, however, the COSMO-SAC parameters were not reoptimized for ADF.

The ADF COSMO-RS command line program is called *crs*. The main authors of this program are Cory Pye (Saint Mary's University, Halifax NS Canada) and Jaap Louwen (Albemarle Corporation), with a COSMO-SAC implementation by Erin McGarrity (TU Delft, the Netherlands). The COSMO-RS GUI *ADFcrs* contains an input builder for COSMO-RS and can visualize results, see the COSMO-RS GUI tutorials and the COSMO-RS GUI reference manual.

COSMO-RS uses the intermediate results from quantum mechanical (QM) calculations on individual molecules to predict thermodynamic properties of mixtures of these molecules, for example, solubility. There are a fair number of reports of accurate prediction by COSMO-RS of thermodynamic properties in general in the literature. Many of these have been written by Klamt and co-workers, see Ref. [3] and references therein.

There are also empirical methods like UNIFAC that can predict thermodynamic properties (including the activity coefficients). These methods contain group specific parameters and are parametrized against a large data base. They will often do better than COSMO-RS methods (especially, of course, if the system of interest was part of the data base used for parameter estimation). However, these methods cannot handle every type of molecule. In particular when unusual combinations of functional groups occur (such as in drug molecules), no parametrization is available. COSMO-RS methods, on the other hand, only feature general parameters not specific to chemical groups or functionalities. All that is required is that a quantum mechanical calculation can be done on the molecule. Therefore, COSMO-RS can be a valuable tool for the prediction of chemical engineering thermodynamical properties, like, for example, partial vapor pressures, solubilities, and partition coefficients. An additional advantage of COSMO-RS over empirical methods is that the molecules dissolved may in fact be transition states of a chemical reaction. This follows from the fact that all that is required is that one can do a QM calculation on the solute and QM on a transition state has become standard in the last two decades. This affords a unique opportunity to predict the thermodynamics of a reaction including, for instance, the balance between kinetically and thermodynamically favored reaction pathways as a function of the solvent used.

COSMO-RS 2013

The major changes of COSMO-RS 2013 in comparison to COSMO-RS 2012 are described here.

- · simplified input for calculation of properties of multiple pure compounds
- ADF-GUI:
 - simplified template in order to create ADF COSMO files (.coskf)
- COSMO-RS GUI:
 - menu item to download the COSMO-RS database ADFCRS-2010
 - template for Octanol-Water partition coefficient calculations

COSMO-RS GUI

Note that the graphical user interface COSMO-RS GUI enables all users to set up complicated calculations with a few mouse clicks, and provides graphical representations of calculated data fields, see the COSMO-RS GUI tutorials.

COSMO-RS

Theory

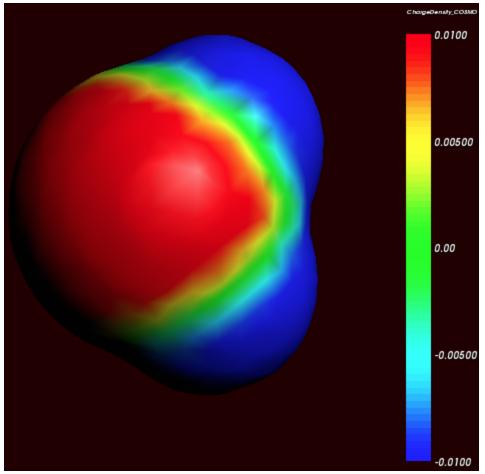
COSMO-RS

Below some of the COSMO-RS theory is explained, but a more complete description can be found in Refs.[2] and [3].

Although in principle all of chemistry can be predicted by appropriate solutions of the Schrödinger Equation, in practice due to the extreme mathematical complexity of doing so only the smallest systems can be computed at an accuracy rivaling that of the most accurate experiments. However, with suitable approximations, for isolated molecules of up to a few hundred atoms these days quite reasonable results can be obtained. Of course, this means that direct computation of thermodynamic properties is out of reach. Thermodynamic properties can only be computed as an average over a large number of configurations of a large number of molecules. To address this, people have typically resorted to so-called Molecular Dynamics (MD) or Monte Carlo (MC) methods where configurations are generated either by numerically simulating the atomic motions over discrete time steps or by random generation, in either case using empirical molecular models parametrized against quantum mechanical calculations and experimental data to compute energies. However, even these approaches often fall short in generating sufficiently large ensembles, and there is little chance of that situation improving dramatically in the near future.

Around 1995, Andreas Klamt, then working for Bayer, hit upon an approach that made it possible to compute the details of molecules quantum mechanically and subsequently use these details in an approximate statistical mechanics procedure [1]. This approach is called COSMO-RS (COnductor like Screening MOdel for Realistic Solvents) and has proven to be quite powerful. It may currently the best link between the world of chemical quantum mechanics and engineering thermodynamics.

Thermodynamic reference states can be chosen arbitrarily. They do not even have to be physically realizable, as long as it is consistently used. We are at liberty to choose as reference state a molecule embedded in a perfect conductor, that is a material with an infinitely large dielectric constant ('the perfectly screened state'). Suppose a molecule A resides in a molecule shaped cavity. Everywhere outside of this cavity is conductor material. Although it would be hard to realize this in practice, it is relatively easy to do quantum mechanical calculations on this hypothetical state. Since the molecule will in general have a charge distribution and therefore possess an electric field, it will polarize the embedding medium. That will result in another electric field, given by a charge distribution on the surface of the molecule shaped cavity. This charge distribution is generated by the quantum mechanical calculations, for example with ADF if one uses COSMO. From now on the surface of the molecule shaped cavity will be called molecular surface, and the volume of the molecule shaped cavity will be called molecular volume.



Cosmo charge density on the COSMO surface of water (picture made with ADFview)

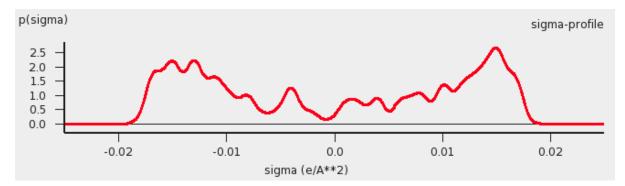
Although the actual charge distribution on the molecular surface will be highly detailed, let us for the moment consider the molecular surface as consisting of segments with a constant charge density (i.e. the detailed charge distribution averaged over segments). Now instead of the single molecule A consider, as an arbitrary example, a fluid consisting of three types of molecules: A, B and C. In a fluid not too close too the critical temperature, the molecular surfaces present in the fluid will all be in close contact. That means that the segments of constant density introduced above are in close contact.

We now compare our molecule A in the fluid with our chosen reference state. Any segment of the molecular surface with a charge density of σ_i will be aligned with a segment with charge density σ_j of another molecule. If the two charge densities happen to be opposite (i.e. $\sigma_i + \sigma_j = 0$) the charges required for achieving the perfectly screened state will vanish. However, this will not happen too often and in general an excess charge density is left of $\sigma_i + \sigma_j$ between the two segments. From electrostatic theory it follows that this introduces an

energy penalty proportional to the segment size and $(\sigma_i + \sigma_j)^2$. In principle this gives a way to compute the chemical potential of component A, by going over all possible conformations of a large number of molecules A, B and C (in their proper molar fractions) and do computations on the statistical ensemble. However, in practice that would be similar to doing Molecular Dynamics calculations using empirical structure models and about as computationally prohibitive. Instead, an approximation can be made that is not easily justified a priori and must be judged by the results of subsequent simulations. This assumption is that all segments in the fluid are able to make contact independent of one another. In a way it can be said, that the segments are cut loose from the original (rigid) molecular surfaces.

As one would guess, the approximation of independent segments makes the mathematics of computing ensemble properties quite tractable. In fact, computing the chemical potential of component A (or B or C) in

the mixture by means of the COSMO-RS and related methods takes in the order of seconds on a normal PC (given the results of quantum mechanical calculations that may have taken days, of course). Note that the molecular surface around the molecule is divided rather arbitrarily in segments and that the assumption was that the segment of one molecule will overlap perfectly with that of another. How can this be true? The answer is that one can split up the molecular surface into segments in an infinite number of ways. However, the molecules in a fluid are always in contact with another. At any given time, molecule A will be in contact with a number of other molecules and share patches of, for example, 7 square Angstroms of its surface with each of the surrounding molecules. At that particular time, the segments will be those patches. A split second later, of course, there will be a different set of segments. That is not a problem. One needs to do statistical mechanics with charged segments for which one needs to know how many 7 square Angstrom segments a particular molecule brings into the fluid and the probability of any segment having an average charge density σ (for all values of σ). Both can be computed from the results of the quantum mechanical calculation on the molecule in the perfect conductor. Just to get a flavor, in the figure below the so-called σprofile of water is given. These are the statistical distributions of possible segments over charge densities multiplied by the surface area of the molecular volume. The σ -profile relates to the detailed charge distribution on the molecular surface.



 σ -profile of water (picture made with the CRS-GUI), smoothed curve, Delley COSMO surface construction

In principle vapor pressures of pure liquids can be computed directly with COSMO-RS. COSMO-RS calculations yield the chemical potential of a component in a liquid with respect to the perfectly screened reference state. It is easy to compute the energy difference between the reference state and the gas phase by doing an additional quantum mechanical calculation (of the isolated molecule). However, often experimental vapor pressures for the pure liquid are known. Using such experimental data for pure liquids can help in predicting the correct partial vapor pressures in a mixture.

COSMO-RS combinatorial term

In Ref.[2] a thermodynamically inconsistent combinatorial contribution μ_i^{comb} to the chemical potential was used:

In this equation q_i is the surface area of the molecular volume of compound i, x_i is the molar fraction of compound i in the solution, and λ is a COSMO-RS parameter.

The importance of using a thermodynamically consistent combinatorial contribution is discussed in Ref. [3]. In the ADF COSMO-RS program it is possible to use a thermodynamically consistent combinatorial contribution of the form (Equation C.4 of Ref.[3], with $\lambda_0 = \lambda_1 = \lambda_2 = \lambda$):

 $\mu_i^{comb} = \lambda RT (1 - r_i/r_{av} + \ln(r_i/r_{av}) + 1 - q_i/q_{av} - \ln (q_{av}/Angstrom^2))$ $r_{av} = \sum_i x_i r_i$

In this equation r_i is the molecular volume of compound i. In the ADF COSMO-RS program this combinatorial term is used by default, see also Ref. [4].

Fast approximation for COSMO-RS calculations

In the 1998 COSMO-RS model each segment of the molecular surface has a charge density of σ_v , but also

a second charge density σ_v^{\perp} , which is a descriptor for the correlation between the charge density on the segment with its surrounding. In the original ADF COSMO-RS implementation this was treated as a 2-dimensional problem, in the fast approximation this is effectively reduced to 1-dimension. Starting from COSMO-RS 2010 this fast approximation is now the default. This approximation reduces the computation time, especially in cases of more than 1 compound.

COSMO-SAC

In 2002 Lin and Sandler Refs. [8]) suggested a variation on COSMO-RS, which was called COSMO-SAC (where SAC denotes segment activity coefficient). Later improvements of COSMO-SAC appeared, like in Refs. [6,7]. Although there are differences, COSMO-RS and COSMO-SAC share many similarities.

The ADF COSMO-RS program can calculate activity coefficients using the COSMO-SAC model, based on Refs. [6,7] Like in the COSMO-RS method, pure compound vapor pressures can be given as input, for example, if experimental values are available. If these values are not specified then the pure compound vapor pressure will be approximated using the COSMO-RS method, and not using the COSMO-SAC method. Thus only the activity coefficients are calculated according to the COSMO-SAC method. The COSMO-SAC parameters were not reoptimized for use with ADF COSMO result files.

Temperature dependent hydrogen bond interaction

In Ref.[3] a temperature dependent hydrogen bond interaction is suggested, which is used by default in the ADF COSMO-RS program. The temperature dependence (Equation 6.2 of Ref.[3]) is of the form:

term (T) = T ln[1+exp(20 kJ/mol/RT)/200] f_{hb} (T) = term(T)/term(298.15 K)

Note that here the correct formula is used with a plus sign before 20 kJ/mol (there is a sign error in Equation 6.2 of Ref.[3], see online 'List of Errata in the COSMO-RS book' by Andreas Klamt), such that this factor goes to zero for large T. In this equation R is the gas constant and T the temperature (in Kelvin). In the ADF COSMO-RS program the hydrogen bond interaction of Ref.[2] is multiplied by this factor f_{hb} (T) to make the hydrogen bond interaction temperature dependent.

Calculation of properties

The COSMO-RS method allows to calculate the (pseudo-)chemical potential of a compound in the liquid phase, as well as in the gas phase, see the the COSMO-RS theory that was discussed before and Ref.[2]. In the ADF COSMO-RS implementation the following equations were used to calculate properties using these chemical potentials.

 $\sum_i x_i = \sum_i y_i^{vapor} = \sum_i w_i = 1$ = $x_i M_i^{pure}/M^{ave}$ Wi $M^{ave} = \sum_{i} x_i M_i^{pure}$ $p_i^{pure} = \exp \{(\mu_i^{pure} - \mu_i^{gas})/RT\}$ $p_i^{vapor} = x_i \exp \{(\mu_i^{solv} - \mu_i^{gas})/RT\}$ $p^{vapor} = \sum_{i} p_{i}^{vapor}$ $y_i^{vapor} = p_i^{vapor}/p^{vapor}$ = exp {(µi^{solv}-µi^{pure})/RT} γi ai = γi Xi $G^{E} = \sum_{i} x_{i} (\mu_{i}^{solv} - \mu_{i}^{pure})$ н^Е = -RT² ∂{G^E/RT}/∂T = н^е - тѕ^е GE $\Delta_{vap}H = RT^2/p^{vapor} \partial \{p^{vapor}\}/\partial T$ kн = 1/V_{solvent} exp {(µi^{gas}-µi^{solv})/RT} $k_{H}^{cc} = k_{H} RT$ $x_i^{SOL} = 1/\gamma_i$ (T>Tm) $x_i^{SOL} = 1/\gamma_i \exp \{\Delta H_{fus}(1/T_m - 1/T)/R - \Delta C_p(\ln(T_m/T) - T_m/T + 1)/R\}$ (T<T_m) = $\mu_i^{\text{solv}} - \mu_i^{\text{pure}}$ ∆G_{solv}liq-solv ∆G_{solv}^{gas-solv} = μ_i^{solv} - μ_i^{gas} + RT In(V_{solvent}/V_{gas}) $\log_{10}P_{solv1/solv2} = 1/ln(10) (\mu_i^{solv2} - \mu_i^{solv1})/RT + \log_{10}(V_{solv2}/V_{solv1})$ 1/LFLmix = $\sum_{i} (y_i^{vapor}/LFL_i)$

The above equations are not always exact, some assume ideal gas behavior, for example.

The molar fraction x_i of each compound i of the solvent should add up to 1.

With the COSMO-RS method it is possible to predict vapor pressures. In the COSMO-RS model the free energy difference between the chemical potential in the gas phase (ideal gas with a reference state of 1 bar) and the chemical potential of the liquid phase has been defined in such a way that the equation: $pi^{pure} = exp$ {($\mu i^{pure} - \mu i^{gas}$)/RT}, will give the pressure in units of bar. It is also possible to use experimental vapor pressures of pure compounds as input data for the calculation. This may increase the accuracy of the calculated vapor pressures in a mixture, for example.

In the COSMO-RS method the volume of 1 molecule in the liquid phase is approximated with the volume of the molecule shaped cavity, that is used in the COSMO calculations. In this way it is possible to calculate the volume of 1 mole of solvent molecules in the liquid phase. However, for properties that depend on such volumes, one can also use (related) experimental data as input data for the calculation.

The calculation of the boiling temperature of a solvent is performed with an iterative method. The temperature is varied until the calculated vapor pressure is within a certain threshold of the desired pressure.

Also the calculation of solubility of compound i is performed with an iterative method, since the activity coefficient y_i depends on the molar fraction of this compound. The COSMO-RS method does not predict

 ΔH_{fus} , ΔC_p , or T_m . These can be given as input data for the calculation of solubility calculations of solid compounds.

Starting from ADF2012 the Gibbs-Helmholtz equation is used to calculate the excess enthalpy of a mixture. Previously it was estimated using the misfit and hydrogen bonding energy of the mixture and its pure compounds.

| Meaning |
|--|
| Gas constant |
| Temperature |
| The molar fraction of compound i in a liquid solution |
| The molar fraction of compound i in the gas phase |
| The mass fraction of compound i in a liquid solution |
| The molar mass of the pure compound i |
| The average molar mass of the mixture |
| Activity coefficient of compound i in a liquid solution |
| Activity of compound i in a liquid solution |
| The vapor pressure of the pure compound i |
| The partial vapor pressure of compound i |
| The total vapor pressure |
| The pseudochemical potential of the pure compound i in the gas phase |
| The pseudochemical potential of the pure compound i in the liquid phase |
| The pseudochemical potential of compound i in a liquid solution |
| The excess Gibbs free energy |
| The excess enthalpy, Gibbs-Helmholtz equation |
| The enthalpy of vaporization, Clausius-Clapeyron equation |
| The hydrogen bond energy of the pure compound i in the liquid phase, see Ref.[2] |
| The partial hydrogen bond energy of compound i in a liquid solution |
| The misfit energy of the pure compound i in the liquid phase, see Ref.[2] |
| The partial misfit energy of compound i in a liquid solution |
| The solvation Gibbs free energy from the pure compound liquid phase to the solvated phase |
| The solvation Gibbs free energy from the pure compound gas phase to the solvated phase, with a reference state of 1 mol/L in both phases |
| Henry's law constant: ratio between the liquid phase concentration of a compound and its partial vapor pressure in the gas phase |
| dimensionless Henry's law constant: ratio between the liquid phase concentration of a compound and its gas phase concentration |
| Volume of 1 mole of solvent molecules in the liquid phase |
| Volume of 1 mole of molecules in the gas phase (at 1 atm, ideal gas) |
| Solubility of compound i in a solvent (molar fraction) |
| The enthalpy of fusion of compound i |
| The Δ heat capacity of fusion of compound i |
| The melting temperature of compound i |
| |

| IIOO10Peoly1/eoly2 | The logarithm of the partition coefficient P, which is the ratio of the concentrations of a compound in two immiscible solvents, solvent 1 and solvent 2 |
|--------------------|---|
| LFLi | The flash point (lower flammable limit, LFL) of compound i |
| LFL _{mix} | The flash point (lower flammable limit, LFL) of a mixture, Le Chatelier's mixing rule |

See also the COSMO-RS GUI tutorial for the calculation of the following properties:

- solvent vapor pressure [1,2]
- boiling point of a solvent [1]
- partition coefficients (log P) [1,2], Octanol-Water partition coefficients (log P_{OW}) [1]
- activity coefficients [1,2], solvation free energies [1], Henry's law constants [1]
- solubility [1,2]
- vapor-liquid diagram binary mixture (VLE/LLE) [1,2]
- pKa values [1]

COSMO result files

COSMO-RS needs as input for the calculation so called COSMO result files for each compound, which are results of quantum mechanical calculation using COSMO. In ADF such a COSMO result file is called a TAPE21 (.t21) file or a COSKF file (.coskf). With MOPAC such a COSMO result file is a .cos file, which can be converted to a COSKF file. In other programs such a file can be a .cosmo file. For example, at http://www.design.che.vt.edu/VT-Databases.html a database of .cosmo files can be found, which were made with a different program. Note that the optimal COSMO-RS parameters may depend on the program chosen.

ADF COSMO calculation

ADF COSMO settings

Here it is described briefly how to make COSMO result files consistent with the way they were made for the ADF parametrization of COSMO-RS to ensure full parameter applicability. First a gas phase geometry optimization should be performed with ADF, with a small core TZP basis set, the Becke-Perdew functional, the relativistic scalar ZORA method, and an integration accuracy of 6:

```
BASIS
type TZP
core Small
I ZORA/TZ2P/I.4p
END
XC
GGA Becke Perdew
END
INTEGRATION 6 6 6
relativistic scalar zora
```

For heavier elements than krypton (Z>36), like iodine, a small core TZ2P basis set is required. The resulting TAPE21 of the molecule (rename it compound_gasphase.t21) is used as a restart file in the COSMO calculation. The ADF COSMO calculation is performed with the following settings:

```
SYMMETRY NOSYM
SOLVATION
    Surf Delley
    Solvent name=CRS emp=0.0 cav0=0.0 cav1=0.0
   Charged method=CONJ corr
   C-Mat EXACT
   SCF VAR ALL
   RADII
     н 1.30
     C 2.00
     N 1.83
     0 1.72
     F 1.72
     Si 2.48
     P 2.13
     S 2.16
     Cl 2.05
     Br 2.16
     I 2.32
    SubEnd
```

```
END
XC
GGA Becke Perdew
END
INTEGRATION 6 6 6
relativistic scalar zora
RESTART compound_gasphase.t21
```

In this COSMO calculation the non-default Delley type of cavity construction is chosen (See Ref.[5] for details on the Delley surface construction). The name of the solvent is CRS, which sets the dielectric constant to infinite and sets the radius of the probing sphere to determine the solvent excluded part of the surface to 1.3 Angstrom. In the Radii subblock key the Klamt atomic cavity radii are chosen. The parameters emp, cav0, and cav1 are zero. The corr option to the CHARGED subkey constrains the computed solvent surface charges to add up to the negative of the molecular charge. Specifying exact for the C-MAT subkey causes ADF to compute straightforwardly the Coulomb potential due to the charge q in each point of the molecular numerical integration grid and integrate against the electronic charge density. This is, in principle, exact but may have inaccuracies when the numerical integration points are very close to the positions of a charge q. To remedy this, starting from ADF2010 the electrostatic potential is damped in case of (very) close lying numerical integration points and COSMO surface points. The numerical stability of the results compare to those of ADF2009 was increased as a result of this. Specifying exact for the C-MAT subkey also requires that the ADF calculation uses SYMMETRY NOSYM.

The resulting TAPE21 (rename it compound.t21) of the COSMO calculation is a COSMO result file.

In a COSMO-RS calculation only the 'COSMO' part of this file is needed. One can make a kf file compound.coskf, which only consists of the section 'COSMO' if one does:

\$ADFBIN/cpkf compound.t21 compound.coskf "COSMO"

The file compound.coskf should not exist before this command is given. Note that such a .coskf file is not a complete TAPE21 anymore. For example, only the COSMO surface can be viewed with ADFview. It is useful mostly for COSMO-RS calculations.

Links

COSMO-RS GUI tutorial: COSMO result files [1]

Accuracy

Several parameters in the COSMO calculation can influence the accuracy of the result of the quantum mechanical calculation. Some of these parameters will be discussed. Note that if one chooses different parameters in the COSMO calculation one may also have to reparametrize the ADF COSMO-RS parameters. A list of some of the ADF COSMO parameters.

- XC functional
- basis set
- · fit set
- · atomic cavity radii and radius of the probing sphere
- cavity construction
- geometry

The atomic cavity radii and the radius of the probing sphere are the same as in Ref. [2], which describes the COSMO-RS method developed by Klamt et al., which is implemented in ADF. The Becke Perdew functional is relatively good for weakly bound systems, but may not be so good in other cases. The basis set TZP is a compromise basis set. For heavier elements than krypton (Z>36), like iodine, a TZ2P basis set is required, including the relativistic scalar ZORA method. Since the relativistic method hardly cost extra time compared to a non-relativistic method, the scalar relativistic scalar ZORA method is recommended to be used also for

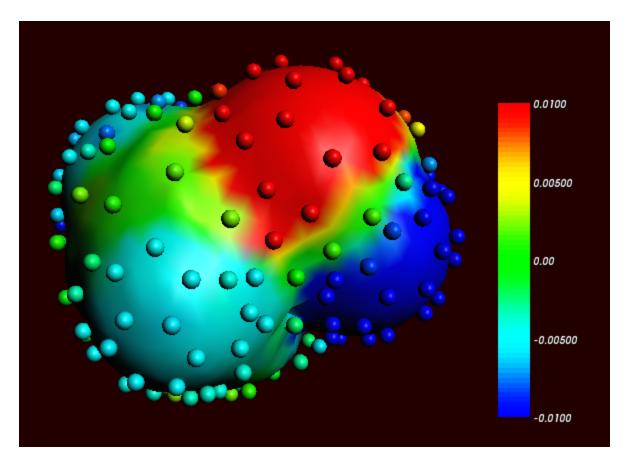
light elements. The Delley type of cavity construction in ADF can give a large number of COSMO points. The XC functional, basis set, and cavity construction chosen in the ADF COSMO calculation have a similar accuracy as those that were used in Ref. [2]. Note that they are not exactly the same as were used in Ref. [2], since in that paper a different quantum mechanical program was used.

In the parametrization for ADF the same geometry was used for the gas phase and the COSMO calculation, which is different than in Ref. [2]. It depends on the actual solvent if reoptimizing the molecule in the COSMO calculation may give better results. Note that the dielectric medium used in the COSMO model has an infinite dielectric constant in the COSMO-RS model. Thus a geometry optimization of the molecule in the COSMO calculation might be more appropriate for a molecule dissolved in water than for a molecule dissolved in n-hexane.

The fit set in ADF is not always able to describe the Coulomb potential accurately at each of the COSMO surface points. In regular ADF calculations this problem is not apparent since the numerical errors in the integrals computed in the vicinity of the COSMO surface have little impact. However, in COSMO calculations this may have some effect. This is why the option C-Mat exact was selected above, instead of the default C-Mat pot option. Another possibility is to add more fit functions, for example, using the ADDDIFFUSEFITFUNCTIONS key in the input for the adf calculation.

Cavity construction

The Esurf type of cavity construction in ADF with default settings does not give a large number of COSMO points. Therefore it is recommended to use the so called Delley type of cavity construction (Ref.[5]), which allows one to construct a surface which has many more points. The Esurf type of cavity construction also allows many more points if one sets the option NFDiv of the subkey DIV of the key SOLVENT to a larger value than the default value of 1. This will not be discussed here further. In ADF2010 the numerical stability of the Delley surface has been improved, by merging close lying COSMO surface points, and removing COSMO surface points with a small surface area. A figure of a COSMO surface with the Esurf type of cavity construction with default settings is given below. In this figure the small spheres represent the COSMO surface points that are used for the construction of the COSMO surface. The red part represents positive COSMO charge density, the blue part negative COSMO charge density (the coloring scheme is chosen to match the one by Klamt):




Cosmo charge density on the COSMO surface of methanol, Esurf surface (picture made with ADFview)

One can construct a surface which has many more points using a so called Delley surface. For the subkey SURF of the key SOLVENT one can choose delley. The subkey DIV of the key SOLVENT has extra options leb1 (default value 23), leb2 (default value 29), and rleb (default value 1.5 Angstrom). If the cavity radius of an atom is lower than rleb use leb1, otherwise use leb2. These values can be changed: using a higher value for leb1 and leb2 gives more surface points (maximal value leb1, leb2 is 29). A value of 23 means 194 surface points in case of a single atom, and 29 means 302 surface points in case of a single atom Typically one could use leb1 for the surface point of H, and leb2 for the surface points of other elements.

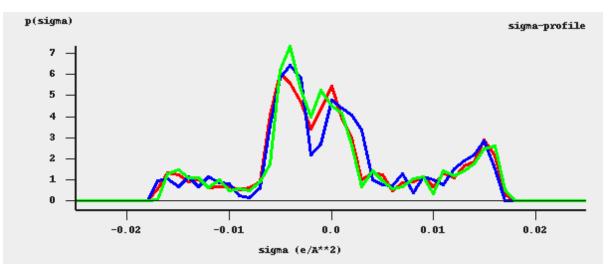
The next figure is made with the following (default for the Delley surface) settings:

```
SOLVATION
SURF Delley
DIV leb1=23 leb2=29 rleb=1.5
....
END
```



Cosmo charge density on the COSMO surface of methanol, Delley surface (picture made with ADFview)

The different ways of constructing the cavity has some consequences for the σ -profile of methanol, see the figure below:



 σ -profiles of methanol (picture made with the CRS-GUI)

In this picture the blue line is the σ -profile with the Esurf type of construction, the red line is that with the Delley type of construction with many surface points. For comparison, the green line is the σ -profile of methanol if a large QZ4P basis set is used, again with the Delley type of construction with many surface points.

MOPAC COSMO calculation

Here it is described briefly how to make MOPAC COSMO result files.

The simplest way is to use ADFinput. Draw the molecule using ADFinput, and save the .adf file. Select **Right Panel** \rightarrow **MOPAC** \rightarrow **Solvation method** \rightarrow **COSMO-CRS**. Press Run to run the MOPAC calculation. A .coskf file will be saved that can be used as input in COSMO-RS calculations.

Technically ADFinput will add some keywords to the input for MOPAC (see also http://www.openmopac.net). The main input keys for MOPAC that are used are:

PM6 EPS=9999.9 RSOLV=1.3 COSWRT NSPA=362

The use of COSWRT makes MOPAC create a .cos file, which is converted to a .coskf file by \$ADFBIN/ cosmo2kf:

cosmo2kf file.cos file.coskf

Note that this is automatically done if one uses ADFinput.

Compared to the default ADF COSMO-RS values a few COSMO-RS parameters were reoptimized for MOPAC PM6 COSMO result files to improve the calculation of a number of partition coefficients, when compared to experimental values. Note that MOPAC is a semi-empirical quantum chemistry program, whereas ADF is based on density functional theory (DFT). Thus the MOPAC COSMO result files will not be of the same quality as the ADF COSMO result files.

The COSMO-RS program

The ADF COSMO-RS command line program crs is described here, including all input options.

Running the COSMO-RS program

Running the COSMO-RS program involves the following steps:

- Construct an ASCII input file, say in.
- Run the program by typing (under UNIX): \$ADFBIN/crs <in >out
- Move / copy relevant result files (in particular CRSKF) to the directory where you want to save them,

and give them appropriate names.

• Inspect the standard output file out to verify that all has gone well.

COSMO-RS and COSMO-SAC parameters

The COSMO-RS model has general parameters and element specific parameters. ADF's COSMO-SAC model has general parameters, but also uses some of the COSMO-RS parameters, such as the element specific parameters. There are also technical and accuracy parameters, such as convergence criteria. This section explains how to set these parameters, and shows the default values for these parameters. By default the COSMO-RS method is chosen.

COSMO-RS general parameters

| CRSPARAMETERS | |
|---------------|-------------|
| {RAV | rav} |
| {APRIME | aprime} |
| { FCORR | fcorr} |
| {CHB | chb} |
| {SIGMAHBOND | sigmahbond} |
| {AEFF | aeff} |
| {LAMBDA | lambda} |
| {OMEGA | omega} |
| {ETA | eta} |
| {CHORTF | chortf} |
| {combi1998 | combi2005} |
| {hb_all | hb_hnof} |
| {hb_temp | hb_notemp} |
| {fast | nofast} |
| End | |

The ADF default values are optimized parameters for ADF calculations. The Klamt values can be found in Ref. [2]. See also Ref. [2] for the meaning of the parameters.

| Isymbol | | | Klamt Ref. [2] | МОРАС РМ6 |
|----------------------------|--------|--------|-------------------|-----------|
| rav (r _{av}) | 0.400 | 0.415 | 0.5 | 0.400 |
| aprime (a') | 1510.0 | 1515.0 | 1288.0 | 1550.0 |
| fcorr (f _{corr}) | 2.802 | 2.812 | 2.4 | 2.802 |

| chb (c _{hb}) | 8850.0 | 8850.0 | 7400.0 | 8400.0 |
|-------------------------------|-----------|-----------|-----------|-----------|
| sigmahbond (σ _{hb}) | 0.00854 | 0.00849 | 0.0082 | 0.00978 |
| aeff (a _{eff}) | 6.94 | 7.62 | 7.1 | 5.96 |
| lambda (λ) | 0.130 | 0.129 | 0.14 | 0.135 |
| omega (ω) | -0.212 | -0.217 | -0.21 | -0.212 |
| eta (η) | -9.65 | -9.91 | -9.15 | -9.65 |
| chortf (c [⊥]) | 0.816 | 0.816 | 0.816 | 0.816 |
| combi1998 combi2005 | combi2005 | combi1998 | combi1998 | combi2005 |
| hb_all hb_hnof | hb_hnof | hb_hnof | hb_hnof | hb_hnof |
| hb_temp hb_notemp | hb_temp | hb_notemp | hb_notemp | hb_temp |
| fast nofast | fast | fast | fast | fast |

chortf

See Ref. [2] for the definitions: $\sigma_v^{\perp} = \sigma_v^0 - c^{\perp} \sigma_v$

combi1998 | combi2005

If the subkey combi1998 is included a thermodynamically inconsistent combinatorial contribution to the chemical potential μ_i^{comb} of Ref.[2] is used. If the subkey combi2005 is included (default) a thermodynamically consistent combinatorial contribution of Ref.[3] is used. See the section on the combinatorial term and Ref.[3].

hb_all | hb_hnof

If the subkey hb_all is included hydrogen bond interaction can be included between segments that belong to H atoms and all other segments. If the subkey hb_hbnof is included (default) hydrogen bond interaction can be included only between segments that belong to H atoms that are bonded to N, O, or, F, and segments that belong to N, O, or F atoms.

hb_temp | hb_notemp

If the subkey hb_notemp is included the hydrogen bond interaction is not temperature dependent, as in Ref.[2]. If the subkey hb_temp is included (default) the hydrogen bond interaction is temperature dependent, as in Ref.[3]. See the section on the temperature dependent hydrogen bond interaction and Ref.[3].

fast | nofast

If the subkey fast is included the fast approximation is used. This fast approximation is the default. Use nofast for the original approach. See the section on the fast approximation for COSMO-RS calculations.

Links COSMO-RS GUI tutorial: set the COSMO_RS parameters [1]

COSMO-RS element specific parameters

DISPERSION {H dispH} {C dispC} {N dispN}

```
{...}
End
```

The following table gives the element specific dispersion constants. The ADF default values are optimized parameters for ADF calculations. The Klamt values can again be found in Ref. [2]. The constants for F, Si, P, S, Br, and I in the ADF defaults were only fitted to a small number of experimental values or taken from Ref. [3].

| element | ADF Default | ADF combi98 | Klamt (Ref.[2]) |
|---------|-------------|-------------|-----------------|
| Н | -0.0340 | -0.0346 | -0.041 |
| С | -0.0356 | -0.0356 | -0.037 |
| Ν | -0.0224 | -0.0225 | -0.027 |
| 0 | -0.0333 | -0.0322 | -0.042 |
| CI | -0.0485 | -0.0487 | -0.052 |
| F | -0.026 | | |
| Si | -0.04 | | |
| Р | -0.045 | | |
| S | -0.052 | | |
| Br | -0.055 | | |
| 1 | -0.062 | | |

Note that not for all elements COSMO-RS parameters were fitted.

Links

COSMO-RS GUI tutorial: set the COSMO_RS parameters [1]

ADF COSMO-SAC parameters

The ADF COSMO-RS program can calculate activity coefficients using the COSMO-SAC model, based on Refs. [6,7] Like in the COSMO-RS method, pure compound vapor pressures can be given as input, for example, if experimental values are available. Note that if these values are not specified then the pure compound vapor pressure will be approximated using the COSMO-RS method, and not using the COSMO-SAC method. Thus only the activity coefficients are calculated according to the COSMO-SAC method. The COSMO-SAC parameters were not reoptimized for use with ADF COSMO result files. The key COSMOSAC needs to be included if one wants to do a COSMO-SAC calculation.

```
COSMOSAC
SACPARAMETERS
  {AEFF
              aeff}
  {FDECAY
              fdecay}
  {SIGMA0
              sigma0}
  {RN
              rn}
  {QN
              qn}
  {AES
              aes}
              bes}
  {BES
              cohoh}
  { COHOH
  {COTOT
              cotot}
  {COHOT
              cohot}
  {OMEGA
              omega}
  {ETA
              eta}
  {hb temp
           | hb notemp}
End
```

| symbol | 2010 Hsieh Ref. [7] | 2007 Wang Ref. [6] | |
|------------------------------|-------------------------------|------------------------------|--|
| aeff (a _{eff}) | 7.25 | 7.25 | |
| fdecay (f _{decay}) | 3.57 | 3.57 | |
| rn (r) | 66.69 | 66.69 | |
| qn (q) | 79.53 | 79.53 | |
| aes (A _{ES}) | 6525.69 | 8451.77 | |
| bes (B _{ES}) | 1.4859 10 ⁸ | 0.00 | |
| cohoh (сон-он) | 4013.78 | 3484.42 | |
| cotot (cot-ot) | 932.31 | 3484.42 | |
| cohot (сон-от) | 3016.43 | 3484.42 | |
| omega (ω) | -0.212 | -0.212 | |
| eta (η) | -9.65 | -9.91 | |
| hb_temp hb_notemp | hb_notemp | hb_notemp | |

See also Ref. [7] for the meaning of the parameters a_{eff} , f_{decay} , r, q, A_{ES} , B_{ES} , c_{OH-OH} , c_{OT-OT} , and c_{OH-OT} . Note that in Ref. [6] the electrostatic interaction parameter is not temperature dependent and there is only 1 hydrogen bond interaction parameter c_{hb} . The parameter names in [6] have been translated into parameter

names used in Ref. [7], by calculating A_{ES} from 0.3 $f_{pol} a_{eff}^{3/2}/(2\epsilon_0)$, using B_{ES} = 0, and using c_{OH-OH} = c_{OT-OT} = c_{OH-OT} = c_{hb}.

The parameters ω , η and the element specific COSMO-RS dispersion constants are taken from the COSMO-RS model. They are not present in the COSMO-SAC model, but they are used in ADF's COSMO-SAC implementation. Other COSMO-RS parameters are not used in ADF's COSMO-SAC implementation, except the possibility to make the hydrogen bond parameter temperature dependent. The element specific COSMO-RS dispersion constants can be set with the block key DISPERSION. ω , η , and the element specific COSMO-RS dispersion constants are used in a COSMO-RS like method for the calculation of pure compound vapor pressures. This is different than the COSMO-SAC method as described in Ref. [6]. Only the value of the COSMO-RS parameter η was reoptimized for ADF COSMO-SAC calculations.

hb_temp | hb_notemp

If the subkey hb_notemp is included (default) the hydrogen bond interaction is not temperature dependent, as in Refs. [6,7]. If the subkey hb_temp is included the temperature dependence of the hydrogen bond interaction f_{hb} (T) is the same as is described in the section on the temperature dependent hydrogen bond interaction.

Technical and accuracy parameters

```
TECHNICAL

{RSCONV rsconv}

{SACCONV sacconv}

{MAXITER maxiter}

{BPCONV bpconv}

{BPMAXITER bpmaxiter}

{SOLCONV solconv}

{SOLMAXITER solmaxiter}

{SOLXILARGE solxilarge}

{EHDELTAT ehdeltaT}

End
```

| symbol Default values | |
|-----------------------|--|
|-----------------------|--|

| rsconv | 10 ⁻⁷ kcal/mol |
|------------|---------------------------------|
| sacconv | 10 ⁻⁷ |
| maxiter | 10000 |
| bpconv | 10 ⁻⁶ bar |
| bpmaxiter | 40 |
| solconv | 10 ⁻⁵ molar fraction |
| solmaxiter | 40 |
| solxilarge | 0.99 molar fraction |
| ehdeltaT | 1.0 Kelvin |

rsconv

Convergence criterion in kcal/mol in chemical potential calculation, not used in COSMO-SAC. Default value 1e-7 kcal/mol.

sacconv

Convergence criterion in activity coefficient calculation, only used in COSMO-SAC. Default value 1e-7.

maxiter

Maximum number of cycles in chemical potential or activity coefficients calculation. Default value 10000.

bpconv

Convergence criterion (bar) for isobar or solvent boiling point calculation. Default value 1e-6 bar.

bpmaxiter

Maximum number of cycles in isobar or solvent boiling point calculation. Default value 40.

solconv

Convergence criterion (molar fraction) used in solubility calculations. Default value 1e-5 molar fraction.

solmaxiter

Maximum number of cycles in solubility calculation. Default value 40.

solxilarge

Threshold for (im-)miscibility (molar fraction) in solubility calculations. Above this value the mixture is considered to be fully miscible. Default value 0.99.

ehdeltaT

 ΔT (Kelvin) used in the calculation of the excess enthalpy using the Gibbs-Helmholtz equation and in the calculation of the enthalpy of vaporization using the Clausius-Clapeyron equation using a numerical derivative with respect to T. Default value 1.0 Kelvin.

Compounds

For each compound one has to add the keyword COMPOUND

```
COMPOUND filename
{cosmofile}
{drophbond}
{NRING nring}
{FRAC1 frac1}
{FRAC2 frac2}
{PVAP pvap}
{TVAP tvap}
{Antoine A B C}
{MELTINGPOINT meltingpoint}
{HFUSION hfusion}
{CPFUSION cpfusion}
{FLASHPOINT flashpoint}
{SCALEAREA scalearea}
End
```

filename

The filename (can be a full path, otherwise relative path is assumed) should be a COSMO result file. How to make an ADF COSMO result file can be found here.

cosmofile

If the subkey cosmofile is included the file should be an ASCII COSMO file (.cosmo). If not specified (default) the file should be a kf file, either an ADF COSMO result file TAPE21 (.t21) or a COSKF file (.coskf).

drophbond

If the subkey drophbond is included no hydrogen-bond terms will be included for this compound. If not specified (default) the hydrogen-bond terms are included for this compound.

nring

The number of ring atoms. This is a COSMO-RS parameter. It should be 6 for benzene, for example. Default value is 0.

frac1

The molar fraction of the compound in the solvent (mass fraction if the key MASSFRACTION is used). This is solvent 1 in case of the calculation of partition coefficients (Log P) or in case of a composition line.

frac2

The molar fraction of solvent 2 (mass fraction if the key MASSFRACTION is used), only used in case of the calculation of partition coefficients (Log P) or in case of a composition line.

pvap, tvap

Pure compound vapor pressure pvap (bar) at temperature tvap (Kelvin). Used only if both pvap and tvap are specified, and then will have an effect on the calculated vapor pressures or boiling points. Alternative is to set the Antoine coefficients. If both are not specified the pure compound vapor pressure is approximated using the COSMO-RS method.

A, B, C

A, B, and C are the pure compound Antoine coefficients, such that:

 $\log P = A - B/(T+C)$

This Antoine equation is a 3-parameter fit to experimental pure compound vapor pressures P (bar) over a restricted temperature T (Kelvin) range. If the Antoine coefficients are specified this will have an effect on the calculated vapor pressures or boiling points. Alternative is to give input values for the pure compound vapor pressure at a fixed temperature. If both are not specified the pure compound vapor pressure is approximated using the COSMO-RS method.

meltingpoint, hfusion, cpfusion

Pure compound melting point meltingpoint (Kelvin), pure compound enthalpy of fusion hfusion (kcal/mol), and pure compound heat capacity of fusion cpfusion (kcal/(mol K)). Only used if both meltingpoint and hfusion are specified (cpfusion optional), and will then have an effect in solubility calculations if the temperature of the solvent is below the melting point.

flashpoint

Pure compound flash point flashpoint (Kelvin).

```
scalearea
```

Input scaling of COSMO surface area for a given compound. Default value 1.0 means the COSMO surface area is not scaled. Changing this value is an expert option, for example, to fit to experiment.

Links

COSMO-RS GUI tutorial: set pure compound parameters [1]

Temperature

TEMPERATURE temperature {temperature high ntemp}

temperature

Temperature (Kelvin) at which temperature the COSMO-RS calculation should take place. Default room temperature 298.15. The first temperature in case of a range of temperatures.

```
temperature_high
```

The last temperature (Kelvin) in case of a range of temperatures. Only used in case of solvent vapor pressure calculations or solubility calculations.

ntemp

The number of temperatures in case of a range of temperatures.

Pressure

PRESSURE pressure {pressure_high npress}

pressure

Pressure (bar) at which pressure the COSMO-RS calculation should take place. Default 1.01325 bar (1 atm). The first pressure in case of a range of pressures.

pressure_high

The last pressure (bar) in case of a range of pressures. Only used in case of solvent boiling point calculations.

npress

The number of pressures in case of a range of pressures.

Molar fractions and mass fraction

By default the ADF COSMO-RS program assumes molar fractions as input. This can be changed into mass fractions if one includes:

```
MASSFRACTION
```

Properties

Vapor pressure

The vapor pressure of a mixture can be calculated with:

```
PROPERTY vaporpressure End
```

In case of a mixture the mole fraction of each compound of the solvent should be given with the subkey FRAC1 of the key COMPOUND for each compound. In case of a mixture also activity coefficients, and excess energies are calculated.

To calculate pure compound vapor pressures for more than one compound use:

```
PROPERTY purevaporpressure End
```

It is possible to calculate the vapor pressure for a temperature range, see key TEMPERATURE.

The input pure compound vapor pressure will be used in the calculation of the vapor pressure of this compound if it is supplied with the key COMPOUND for this compound. If it is not specified then it will be approximated using the COSMO-RS method.

```
Links
COSMO-RS GUI tutorial: solvent vapor pressure [1,2]
```

Boiling point

The boiling point of a mixture can be calculated with the block key:

```
PROPERTY boilingpoint
End
```

In case of a mixture the mole fraction of each compound of the solvent should be given with the subkey FRAC1 of the key COMPOUND for each compound. In case of a mixture also activity coefficients, and excess energies are calculated.

To calculate pure compound boiling points for more than one compound use:

```
PROPERTY pureboilingpoint
End
```

It is possible to calculate the boiling temperature for a pressure range, see key PRESSURE.

The input pure compound vapor pressure will be used in the calculation of the vapor pressure of this compound in the mixture if it is supplied with the key COMPOUND for this compound. If it is not specified then it will be approximated using the COSMO-RS method.

The COSMO-RS calculation of the boiling temperature of a solvent is performed with an iterative method. The temperature is varied until the calculated vapor pressure is within a certain threshold of the desired pressure.

Links

COSMO-RS GUI tutorial: boiling point of a solvent [1]

Solvent flash point

The flash point (lower flammable limit) of a compound is the lowest temperature at which the vapor of the compound forms an ignitable mixture in air. The COSMO-RS module can calculate the flash point of a mixture. The COSMO-RS module, however, does not calculate or predict the flash point of pure compounds. The COSMO-RS method is used to calculate the partial vapor pressures of each compound in the mixture, and it uses Le Chatelier's mixing rule to calculate the flash point of this mixture in the gas phase. Input pure compound flash points should be provided by the user, with the subkey FLASHPOINT flashpoint of the key COMPOUND.

```
PROPERTY flashpoint
End
```

The mole fraction of each compound of the solvent should be given with the subkey FRAC1 of the key COMPOUND for each compound.

Partition coefficients (LogP)

The partition coefficient of a compound in a mixture of two immiscible solvents, can be calculated with:

```
PROPERTY logp
{VOLUMEQUOTIENT volumequotient}
End
```

volumequotient

If the subkey VOLUMEQUOTIENT is included the volumequotient will be used for quotient of the molar volumes of solvent 1 and solvent 2 instead of calculated values.

The mole fraction of each compound of the solvent 1 and solvent 2 should be given with the subkey FRAC1 and subkey FRAC2 of the key COMPOUND for each compound, respectively. In case of partly miscible liquids, like, for example, the Octanol-rich phase of Octanol and Water, both components have nonzero mole fractions. The compounds that are included without a given mole fraction are considered to be infinite diluted solutes. The partition coefficients are calculated for all compounds.

One can use some compounds that are present in \$ADFHOME/atomicdata/ADFCRS (Water, 1-Octanol, Benzene, Ethoxyethane, Hexane), or one can use compounds from the ADFCRS-2010 database. For example, for Octanol/Water partition coefficients one can use:

```
Property logp
VolumeQuotient 4.93
End
Compound "$ADFHOME/atomicdata/ADFCRS/1-Octanol.coskf"
frac1 0.725
End
Compound "$ADFHOME/atomicdata/ADFCRS/Water.coskf"
frac1 0.275
frac2 1.0
End
```

Links

COSMO-RS GUI tutorial: partition coefficients (log P) [1,2], Octanol-Water partition coefficients (log POW) [1]

Activity coefficients solvent and solute

The mole fraction of each compound of the solvent should be given with the subkey FRAC1 of the key COMPOUND for each compound. The compounds that are included without a given mole fraction are considered to be infinite diluted solutes. The activity coefficients are calculated for all compounds.

```
PROPERTY activitycoef
{DENSITYSOLVENT densitysolvent}
End
```

densitysolvent

If the subkey DENSITYSOLVENT is included the densitysolvent will be used for the density of the solvent (kg/L) instead of calculated values. Relevant for the calculation of the Henry's law constant.

The input pure compound vapor pressure will be used in the calculation of the partial vapor pressure of this compound in the mixture if it is supplied with the key COMPOUND for this compound. If it is not specified then it will be approximated using the COSMO-RS method. Relevant for the calculation of the Henry's law constant.

The Henry's law constants are calculated in 2 units. The Henry's law constant k_H is the ratio between the liquid phase concentration of a compound and its partial vapor pressure in the gas phase. The dimensionless Henry's law constant k_H^{CC} is the ratio between the liquid phase concentration of a compound and its gas phase concentration.

Also calculated is $\Delta G_{solv}^{liq-solv}$, which is the solvation Gibbs free energy from the pure compound liquid phase to the solvated phase, and $\Delta G_{solv}^{gas-solv}$, which is the solvation Gibbs free energy from the pure compound gas phase to the solvated phase, with a reference state of 1 mol/L in both phases. In addition a Gibbs free energy is calculated which is the free energy of the solvated compound with respect to the gas phase energy of the spin restricted spherical averaged neutral atoms, the compound consist of. Note that zero-point vibrational energies are not taken into account in the calculation of this free energy. This energy could be used in the calculation of p K_a values.

Links

COSMO-RS GUI tutorial: activity coefficients [1,2], solvation free energies [1], Henry's law constants [1], pKa values [1]

Solubility

The solubility of solutes in 1 mixture can be calculated with:

```
PROPERTY solubility
End
```

The mole fraction of each compound of the solvent should be given with the subkey FRAC1 of the key COMPOUND for each compound, and should add up to 1.0. The solutes should have zero molar fraction in the solvent.

The solubility of 1 solute in pure solvents can be calculated with

```
PROPERTY puresolubility
End
```

The mole fraction of each pure solvent should be 1.0, and should be set the subkey FRAC1 of the key COMPOUND for each compound. The solute should have zero molar fraction in the solvent.

It is possible to calculate the solubility of a solute at a temperature range, see key TEMPERATURE.

For solubility calculations of a solid compound one should add the pure compound melting point T_m , pure compound enthalpy of fusion ΔH_{fus} , and optionally the pure compound heat capacity of fusion ΔC_p using the subkeys meltingpoint, hfusion, and cpfusion, respectively, of the key COMPOUND for this compound. The COSMO-RS method does not predict these ΔH_{fus} , ΔC_p , or T_m .

The assumption made in the solubility calculation may be invalid in case of a solubility of a liquid in a solvent, especially if the solubility of the solvent in the liquid is high. For binary systems one may check this by calculating the miscibility gap in the binary mixture of the two liquids.

It is possible to calculate the solubility of a gas in a solvent, if one adds the subkey isobar and adds the partial vapor pressure partialvaporpressure (bar) of the gas as argument for the key PRESSURE:

```
PROPERTY solubility
isobar
End
PRESSURE partialvaporpressure
```

The solubility of a gas in a solvent can also be calculated using Henry's law, which is valid for ideal dilute solutions, see see the key PROPERTY activitycoef.

The COSMO-RS calculation of the solubility of a compound is performed with an iterative method, since the activity coefficient of the compound depends on the molar fraction of this compound.

Links COSMO-RS GUI tutorial: solubility [1,2]

Binary mixture (VLE/LLE)

The COSMO-RS module can automatically calculate properties of a binary mixture, by calculating these properties for a number of different compositions.

Exactly two compounds should be given in the input file.

```
PROPERTY binmixcoef
{Nfrac nfrac}
{isotherm | isobar | flashpoint}
End
```

nfrac

Number of different mixtures for which the binary mixture is calculated will be nfrac+5. Default value for nfrac is 10, which means 15 different mixtures.

isotherm | isobar |flashpoint

If the subkey isotherm is included (default) the binary mixture will be calculated at a fixed temperature. If the subkey isobar is included the binary mixture will be calculated at a fixed vapor pressure. If the subkey flashpoint is included the flash point of the binary mixture will be calculated.

The input pure compound vapor pressure will be used in the calculation of the partial vapor pressure of this compound in the mixture if it is supplied with the key COMPOUND for this compound. If it is not specified then it will be approximated using the COSMO-RS method.

In case of a miscibility gap (LLE) data of the 2 immiscible liquid phases will be calculated. Also information about possible azeotropes will be calculated. With the COSMO-RS GUI, activity coefficients, (partial) vapor pressures, and excess energies can be viewed.

Links

COSMO-RS GUI tutorial: vapor-liquid diagram binary mixture (VLE/LLE) [1,2]

Ternary mixture (VLE/LLE)

The COSMO-RS module can automatically calculate properties of a ternary mixture, by calculating these properties for a number of different compositions.

Exactly three compounds should be given in the input file.

```
PROPERTY ternarymix
{Nfrac nfrac}
{isotherm | isobar |flashpoint}
End
```

nfrac

Number of different mixtures for which the ternary mixture is calculated will be (nfrac+1)*(nfrac+2)/2. Default value for nfrac is 10, which means 55 different mixtures.

```
isotherm | isobar | flashpoint
```

If the subkey isotherm is included (default) the ternary mixture will be calculated at a fixed temperature. If the subkey isobar is included the ternary mixture will be calculated at a fixed vapor pressure. If the subkey flashpoint is included the flash point of the ternary mixture will be calculated.

The input pure compound vapor pressure will be used in the calculation of the partial vapor pressure of this compound in the mixture if it is supplied with the key COMPOUND for this compound. If it is not specified then it will be approximated using the COSMO-RS method.

In case of a miscibility gap liquid-liquid equilibrium (LLE) data such as tie lines and an approximate phase diagram, are calculated. With the COSMO-RS GUI, activity coefficients, (partial) vapor pressures, and

excess energies can be viewed as a colormap in a 2-dimensional plot with 2 of the liquid compositions on the axes.

Solvents s1 - s2 Composition Line

The COSMO-RS module can linear interpolate between the compositions of solvent 1 and solvent 2, which both could be mixtures, and calculate properties, like activity coefficients, and excess energies. This property calculation does not calculate a possible miscibility gap.

The mole fraction of each compound of the solvent 1 and solvent 2 should be given with the subkey FRAC1 and subkey FRAC2 of the key COMPOUND for each compound, respectively.

```
PROPERTY compositionline
{Nfrac nfrac}
{isotherm | isobar | flashpoint}
End
```

nfrac

Number of different mixtures of the 2 solvents is calculated will be (nfrac+1). Default value for nfrac is 10, which means 11 different mixtures.

```
isotherm | isobar | flashpoint
```

If the subkey isotherm is included (default) a fixed temperature will be used. If the subkey isobar is included a fixed vapor pressure will be used. If the subkey flashpoint is included the flashpoint will be calculated.

Analysis

Sigma profile

The sigma profile of a mixture can be calculated with:

```
PROPERTY sigmaprofile
{Nprofile nprofile}
{SigmaMax sigmamax}
End
```

In case of a mixture the mole fraction of each compound in the mixture should be given with the subkey FRAC1 of the key COMPOUND for this compound.

The sigma profile pure compounds can be calculated with:

```
PROPERTY puresigmaprofile
{Nprofile nprofile}
{SigmaMax sigmamax}
End
```

nprofile

Number of data points for which to calculate the sigma profile. default value 50.

sigmamax

The sigma profile is calculated between -sigmamax and sigmamax. Default value 0.025.

The hydrogen bonding part (HB) of the sigma profile(s) will also be calculated. In case of a COSMO-SAC calculation also the OH component of hydrogen bonding (HB-OH) is calculated, and the other type component of hydrogen bonding (HB-OT) is calculated.

Links

COSMO-RS GUI tutorial: sigma profile [1]

Sigma potential

The sigma potential of a mixture can be calculated with:

```
PROPERTY sigmapotential
{Nprofile nprofile}
{SigmaMax sigmamax}
End
```

In case of a mixture the mole fraction of each compound in the mixture should be given with the subkey FRAC1 of the key COMPOUND for this compound.

The sigma profile pure compounds can be calculated with:

```
PROPERTY puresigmapotential
{Nprofile nprofile}
{SigmaMax sigmamax}
End
```

nprofile

Number of data points for which to calculate the sigma potential. default value 50.

sigmamax

The sigma potential is calculated between -sigmamax and sigmamax. Default value 0.025.

Links

COSMO-RS GUI tutorial: sigma potential [1]

COSMO-RS command line utilities

The two COSMO-RS command line utility programs *kf2cosmo* and *cosmo2kf* convert COSMO kf files from binary to ASCII and vice versa.

kf2cosmo file.coskf file.cosmo

kf2cosmo reads from the kf file file.coskf (should exist) the section 'COSMO' and writes to the ASCII file file.cosmo (should not exist). Instead of a .coskf file, the file can also be a TAPE21 file which is a result file from an ADF COSMO calculation.

```
cosmo2kf file.cosmo file.coskf
```

cosmo2kf reads from the ASCII file file.cosmo (should exist) and writes a section 'COSMO' to the kf file file.coskf (should not exist). Note that only a section 'COSMO' is written to the kf file, which means that this file can not be used like an ordinary TAPE21 (.t21) file.

cosmo2kf file.cos file.coskf

cosmo2kf can also read a MOPAC COSMO result file file.cos (should exist and should have the file extension .cos) and writes a section 'COSMO' to the kf file file.coskf (should not exist).

cpkf file.t21 file.coskf COSMO

With the ADF kf utility *cpkf* one can copy the section 'COSMO' from a file.t21 (should exist) to a file.coskf (should not exist). The file file.t21 should be a result of an ADF COSMO calculation. The file file.coskf is much smaller than file.t21. This file file.coskf can not be used like an ordinary .t21 file, but it contains all necessary information such that it can be used as input for a COSMO-RS calculations.

With the ADF kf utilities *dmpkf* and *udmpkf* one can also convert COSMO kf files from binary to ASCII and vice versa.

```
dmpkf file.coskf > ascii_result
udmpkf < ascii result newfile.coskf</pre>
```

References

1. A. Klamt, Conductor-like Screening Model for Real Solvents: A New Approach to the Quantitative Calculation of Solvation Phenomena. J. Phys. Chem. **99**, 2224 (1995)

2. A. Klamt, V. Jonas, T. Bürger and J.C. Lohrenz, *Refinement and Parametrization of COSMO-RS.* J. Phys. Chem. A **102**, 5074 (1998)

3. A. Klamt, COSMO-RS From Quantum Chemistry to Fluid Phase Thermodynamics and Drug Design, *Elsevier.* Amsterdam (2005), ISBN 0-444-51994-7.

4. C.C. Pye, T. Ziegler, E. van Lenthe, J.N. Louwen, *An implementation of the conductor-like screening model of solvation within the Amsterdam density functional package. Part II. COSMO for real solvents.* Can. J. Chem. **87**, 790 (2009)

5. B. Delley, *The conductor-like screening model for polymers and surfaces*. Molecular Simulation **32**, 117 (2006)

6. S. Wang, S.I. Sandler, C.C. Chen, *Refinement of COSMO-SAC and the Applications*, Ind. Eng. Chem. Res. **46**, 7275 (2007)

7. C.M. Hsieh, S.I. Sandler, S.T. Lin, *Improvements of COSMO-SAC for vapor-liquid and liquid-liquid equilibrium predictions*, Fluid Phase Equilib. **297**, 90 (2010)

8. S.T. Lin and S.I. Sandler, *A Priori Phase Equilibrium Prediction from a Segment Contribution Solvation Model*, Ind. Eng. Chem. Res. **41**, 899 (2002)

Keywords

COMPOUND 23 COSMOSAC 20 CRSPARAMETERS 18 DISPERSION 19 MASSFRACTION 25 PRESSURE 24 PROPERTY activitycoef 27 PROPERTY binmixcoef 29 PROPERTY boilingpoint 25 PROPERTY compositionline 30 PROPERTY flashpoint 26 PROPERTY logp 26 PROPERTY pureboilingpoint 26 PROPERTY puresigmapotential 31 PROPERTY puresigmaprofile 30 PROPERTY puresolubility 28 PROPERTY purevaporpressure 25 PROPERTY sigmapotential 31 PROPERTY sigmaprofile 30 PROPERTY solubility 28 PROPERTY ternarymix 29 PROPERTY vaporpressure 25 SACPARAMETERS 20 TECHNICAL 21 TEMPERATURE 24

Index

.cos file 17 .coskf file 13 .cosmo file 12 .t21 file 13 activity coefficients 27 ADF COSMO calculation 12 ADF COSMO settings 12 binary mixture 28 boiling point 25 calculation of properties 8 cavity construction 14 combinatorial term 7 composition line 30 compounds 22 COSKF file 13 COSMO accuracy 13 COSMO cavity construction 14 COSMO file 13 COSMO result file 12 COSMO-RS parameters 18

COSMO-RS program 18 COSMO-RS theory 5 COSMO-SAC 8 COSMO-SAC parameters 20 COSMO-SAC theory 8 cosmo2kf 32 element specific parameters 20 excess energies 28 execution of COSMO-RS 18 fast approximation 8 flash point 26 Henry's law constants 27 hydrogen bond interaction 8 infinite dilute 27 kf2cosmo 32 LLE binary mixture 28 LLE diagram 28 LLE ternary mixture 29 log P 26 mass fractions 25

molar fractions 25 MOPAC COSMO file 17 MOPAC COSMO settings 17 Octanol/Water partition coefficients 26 partition coefficients 26 pKa values 27 sigma potential 31 sigma profile 30 solubility 28 solvation energies 27 solvent boiling point 25 solvent flash point 26 solvent vapor pressure 25 ternary mixture 29 theory COSMO-RS 5 theory COSMO-SAC 8 vapor pressure 25 VLE binary mixture 28 VLE diagram 28 VLE ternary mixture 29